

MONTHLY MEMBERSHIP PROGRESS REPORT

District 14 K

Results as of: 10/31/2017

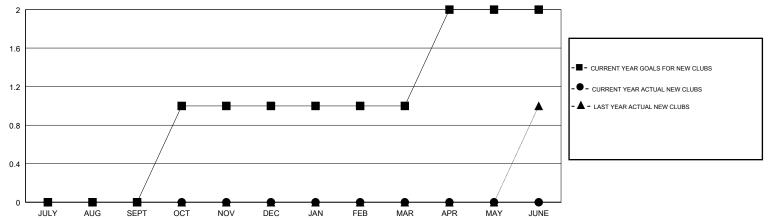
CINDY GREGG

LOCATION PENNSYLVANIA

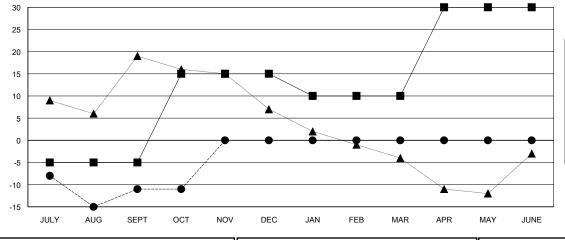
GMT CA


Clubs				Members			
RESULTS FOR 2017-2018				RESULTS FOR 2017-2018			
QUARTER	NEW CLUB GOAL	NEW CLUBS	DROPPED CLUBS	QUARTER	MEMBER GROWTH NET GOAL	MEMBER GROWTH ACTUAL	DROPPED MEMBERS ACTUAL (including transfers)
JULY/AUG/SEPT	0	0	0	JULY/AUG/SEPT	-5	11	20
OCT/NOV/DEC	1	0	0	OCT/NOV/DEC	20	4	4
JAN/FEB/MAR	0	0	0	JAN/FEB/MAR	-5	0	0
APR/MAY/JUNE	1	0	0	APR/MAY/JUNE	20	0	0

GOALS AND ACTUAL NEW CLUBS CUMULATIVE









DROPPED CLUBS: 0	
DROPPED MEMBERS	
DECEASED	5
CLUB CANCELLED	0
OTHER	19
TOTAL	24

9 CLUBS OF 34 ADDED 1 OR MORE	GENDER DISTRIBUTION	
NEW MEMBERS	MALE	624
	FEMALE	256
	Women Percentag	e Fiscal Year G

	Women Percentage Fiscal Year Goal: 30%
CLICK HERE FOR CUMULATIVE	TOTAL FAMILY UNIT MEMBERS
MEMBERSHIP DATA	

624 (70.91%)

256 (29.09%)

144